



Ambient Light Sensor

Description

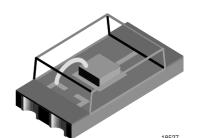
TEMT6000 is a silicon NPN epitaxial planar phototransistor in a miniature transparent mold for surface mounting onto a printed circuit board. The device is sensitive to the visible spectrum.

Features

- · Adapted to human eye responsivity
- Wide angle of half sensitivity $\varphi = \pm 60^{\circ}$
- SMD style package on PCB technology
- · Suitable for IR reflow soldering
- · Lead free component
- Component in accordance to RoHS 2002/95/EC and WEEE 2002/96/EC

Applications

Ambient light sensor for display backlight dimming in:
Mobile phones
Notebook computers
PDA's
Cameras
Dashboards



Absolute Maximum Ratings

T_{amb} = 25 °C, unless otherwise specified

Parameter	Test condition	Symbol	Value	Unit
Collector Emitter Voltage		V _{CEO}	6	V
Emitter Collector Voltage		V _{ECO}	1.5	V
Collector current		I _C	20	mA
Total Power Dissipation	T _{amb} ≤ 55 °C	P _{tot}	100	mW
Junction Temperature		T _j	100	°C
Operating Temperature Range		T _{amb}	- 40 to + 85	°C
Storage Temperature Range		T _{stg}	- 40 to + 85	°C
Soldering Temperature	t ≤ 3 s	T _{sd}	260	°C
Thermal Resistance Junction/ Ambient		R _{thJA}	450	K/W

Rev. 1.2, 08-Jul-04

Vishay Semiconductors



Basic Characteristics

T_{amb} = 25 °C, unless otherwise specified

Parameter	Test condition	Symbol	Min	Тур.	Max	Unit
Collector Emitter Breakdown Voltage	I _C = 0.1 mA	V _{CEO}	6			V
Collector dark current	V _{CE} = 5 V, E = 0	I _{CEO}		3	50	nA
Collector-emitter capacitance	V _{CE} = 0 V, f = 1 MHz, E = 0	C _{CEO}		16		pF
Collector Light Current	E _v = 20 lx, standard light A	I _{ca}	3.5	10	16	μΑ
	E _v = 100 lx, standard light A	I _{ca}		50		μΑ
Angle of Half Sensitivity		φ		±60		deg
Wavelength of Peak Sensitivity		λ_{p}		570		nm
Range of Spectral Bandwidth		λ _{0.1}		360 to 970		nm
Collector Emitter Saturation Voltage	E _v = 20 lx, 0.45 μA	V _{CEsat}		0.1		V

Typical Characteristics (T_{amb} = 25 °C unless otherwise specified)

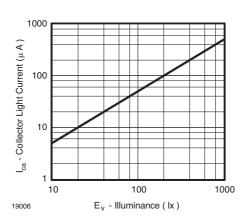


Figure 1. Collector Light Current vs. Illuminance

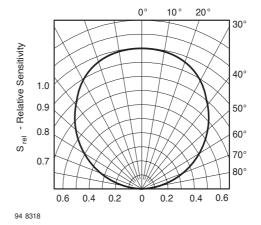


Figure 3. Relative Radiant Sensitivity vs. Angular Displacement

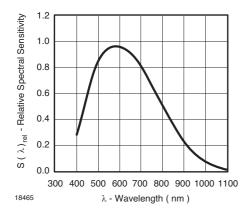


Figure 2. Relative Spectral Responsivity vs. Wavelength

Vishay Semiconductors



Reflow Solder Profiles

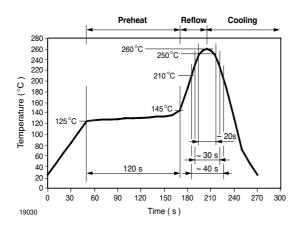


Figure 4. Lead-Free (Sn) Reflow Solder Profile

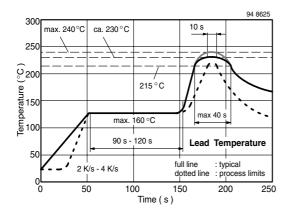


Figure 5. Lead Tin (SnPb) Reflow Solder Profile

Drypack

Devices are packed in moisture barrier bags (MBB) to prevent the products from moisture absorption during transportation and storage. Each bag contains a desiccant.

Floor Life

Floor life (time between soldering and removing from MBB) must not exceed the time indicated in J-STD-020. TEMT6000 is released for: Moisture Sensitivity Level 4, according to JEDEC, J-STD-020

Floor Life: 72 h

Conditions: T_{amb} < 30 °C, RH < 60 %

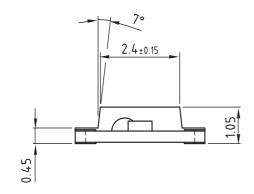
Drying

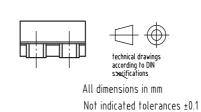
In case of moisture absorption devices should be baked before soldering. Conditions see J-STD-020 or Label. Devices taped on reel dry using recommended conditions 192 h @ 40 °C (+ 5 °C), RH < 5 %

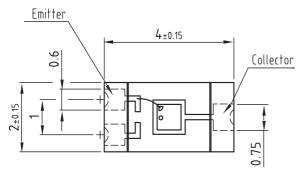
Vishay Semiconductors

VISHAY

Package Dimensions in mm







Recommended solder pad
Footprint

1.1

2.45

18464

Drawing-No.: 6.541-5053.01-4

Issue: 2; 21.06.04

5



Vishay Semiconductors

Ozone Depleting Substances Policy Statement

It is the policy of Vishay Semiconductor GmbH to

- 1. Meet all present and future national and international statutory requirements.
- 2. Regularly and continuously improve the performance of our products, processes, distribution and operatingsystems with respect to their impact on the health and safety of our employees and the public, as well as their impact on the environment.

It is particular concern to control or eliminate releases of those substances into the atmosphere which are known as ozone depleting substances (ODSs).

The Montreal Protocol (1987) and its London Amendments (1990) intend to severely restrict the use of ODSs and forbid their use within the next ten years. Various national and international initiatives are pressing for an earlier ban on these substances.

Vishay Semiconductor GmbH has been able to use its policy of continuous improvements to eliminate the use of ODSs listed in the following documents.

- 1. Annex A, B and list of transitional substances of the Montreal Protocol and the London Amendments respectively
- 2. Class I and II ozone depleting substances in the Clean Air Act Amendments of 1990 by the Environmental Protection Agency (EPA) in the USA
- 3. Council Decision 88/540/EEC and 91/690/EEC Annex A, B and C (transitional substances) respectively.

Vishay Semiconductor GmbH can certify that our semiconductors are not manufactured with ozone depleting substances and do not contain such substances.

We reserve the right to make changes to improve technical design and may do so without further notice.

Parameters can vary in different applications. All operating parameters must be validated for each customer application by the customer. Should the buyer use Vishay Semiconductors products for any unintended or unauthorized application, the buyer shall indemnify Vishay Semiconductors against all claims, costs, damages, and expenses, arising out of, directly or indirectly, any claim of personal damage, injury or death associated with such unintended or unauthorized use.

Vishay Semiconductor GmbH, P.O.B. 3535, D-74025 Heilbronn, Germany Telephone: 49 (0)7131 67 2831, Fax number: 49 (0)7131 67 2423

Document Number 81579 www.vishay.com Rev. 1.2, 08-Jul-04